

# Home Pro

## **Opportunity Day 2Q'20 Result**

August 10, 2020

## (i) Disclaimer



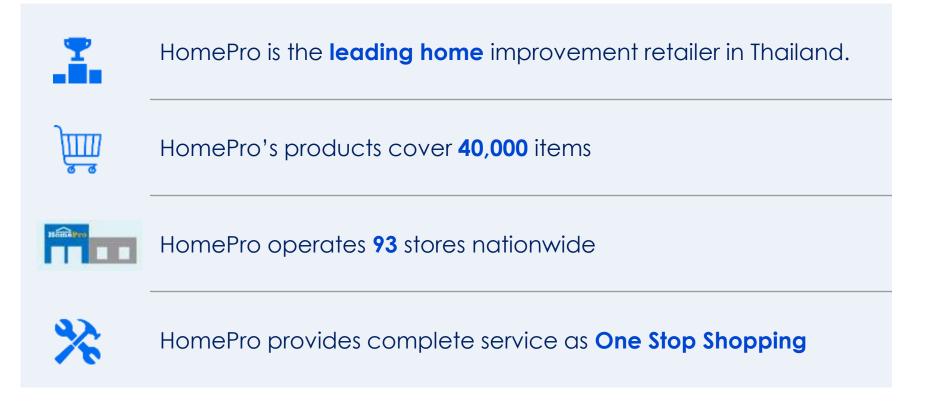
This Presentation (The "Presentation") has been prepared by Home Product Center Plc. The Presentation is private and confidential and is being made available for information purposes only. Accordingly, this Presentation may not be copied, reproduced or redistributed to any other person save with the prior written permission of the Company. By accepting this presentation, each recipient accepts and agrees with the Company that it will comply with, and that it will procure that any other person to whom it provides this Presentation complies with, the Terms set out herein and all applicable laws and regulations.

This Presentation is not a prospectus and is not intended to and does not constitute offer or solicitation of any offer in respect of securities. It does not constitute any recommendation or Investment advice, not intended to form the basis of an investment decision and should not be relied upon for such purpose. This Presentation has not been approved by any regulatory authority. Neither the Company or their respective advisers accepts any liability whatsoever arising in connection with the distribution of this Presentation to recipients hereof.

This Presentation is being supplied to you solely for your information and may not be reproduced, redistributed or passed on, directly or indirectly to any other person or published, in whole or in part, for any purpose. No part of this presentation may be reproduced or taken or transmitted. The distribution of this presentation in other jurisdictions may be restricted by law, and persons into whose possession this presentation comes should inform themselves about, and such restrictions. By accepting this presentation you agree to be bound by the foregoing restrictions.

















#### Home Product Center Plc. : Operating HomePro in Thailand



Market Village

Market Village Co., Ltd.

- Holds 99.99% of total shares
- Objective to manage rental space and provide utilities services to tenants.



 Objective to operate a retail business in Malaysia.



 Objective to operate retail business under trade name "Mega Home".



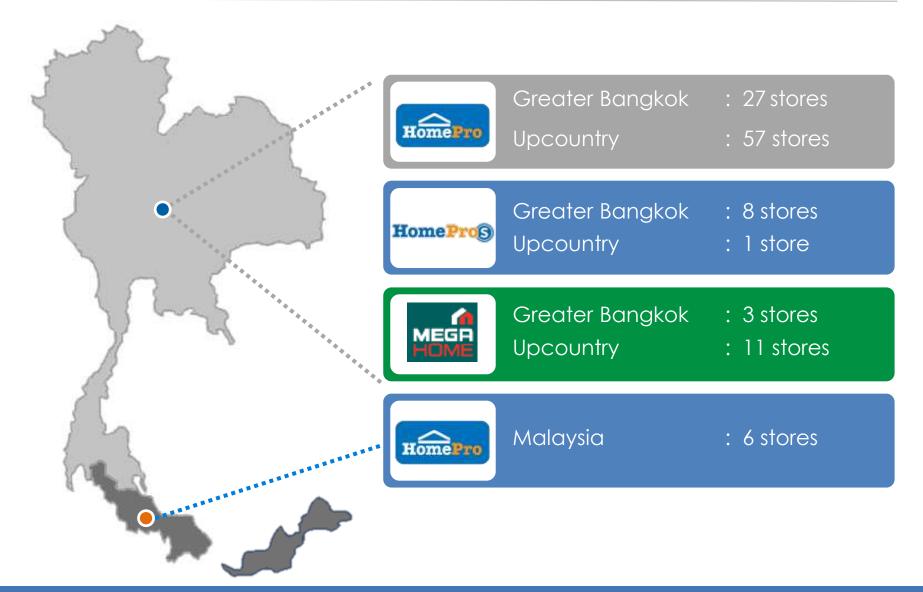


DC Service Center Co., Ltd.

- Holds 99.99% of total shares
- Objective to operate the warehousing and distribution.







## (i) Health & Safety at Store after COVID-19



### Our stores are cleaned and sanitized thoroughly Reassuring hygiene for customers and associates at every touchpoint



## (i) Health & Safety at Store after COVID-19



### จุดคัดกรอง

โฮมโปร ร่วมขานรับมาตรการป้องกัน การแพร่ระบาดของไวรัส COVID-19

#### ลูกค้า

 ยินหางกับ 1 เมตร
สวมหน้ากากงนามัย ก่อนเข้าร้าน เละตลอดเวลา ที่ใช้บริการ



การเข้า-ออกพื้นที่ ณ จุลสงกะเบียน ที่กำหนด

WEAR A FACE MASK

3. วัดอุณหภูมิ

ก่อนเข้าพื้นที่ร้าน 4. สงกะมียน

CLEAN VOLUE INANZIS

CHECKING

 จำกัดจำนวนลูกค้า เละเวลาในการเข้าไช่มธิการ ในเกิน 1 ชม./ครั้ง
ล้างมือด้วยเจล

เดลกอออส์ก่อนเข้าพื้นที่



**โฮมโปร** เพิ่มมาตรการ มั่นใจ...ปลอดภัยทุกจุด

- เช็ดทำความสะอาดทุกจุดสัมพัสกุก 1 ชม. ทั้งห้าง
- ทำความสะอาดราวบันไดเสื่อมด้วยน้ำยาข่าเชื้อทำความสะอาดทุกๆ 1 ชม.
- ทำความสะอาดห้องน้ำกุกๆ 1 ชม.
- วัดอุณหภูมิก่อนเข้าพื้นที่ปฏิบัติงาม
- พนักงานใส่หน้ากากอนามัยและ FACE SHIELD ตลอดเวลา การปฏิบัติงาน
- งดกิจกรรมการใช้เสียงกายในร้าน

### พื้นที่สำหรับลูกค้า รอรับบริการ

- นั่งเว้นระยะห่าง 1 เมตร
- สวมหน้ากากอนามัย ตลอดเวลาที่ใช้บริการ



### **ช่องทางพิเศษ** สำหรับพู้สูงอายุ พู้พิการและสตรีมีครรภ์

### เพราะเราอยากช่วยลดความเสี่ยง

ขอสงวนสิทธิ์ให้พู้สูงอายุ พู้พิการและสตรีมีครรก์ ได้ใช้บริการก่อน

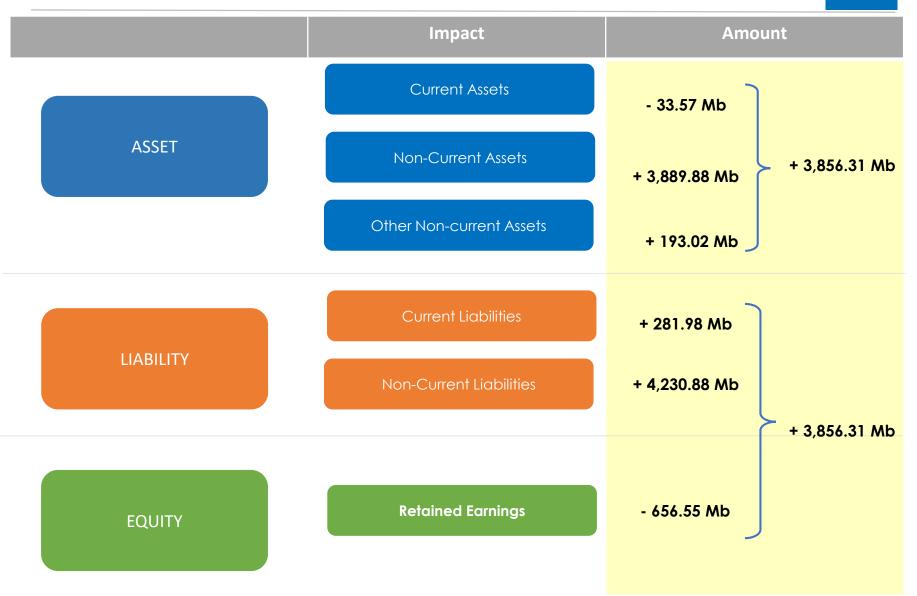


เลี่ยงการชำระด้วยเงินสด โดยการชำระ พ่านช่องกาง ดังนี้



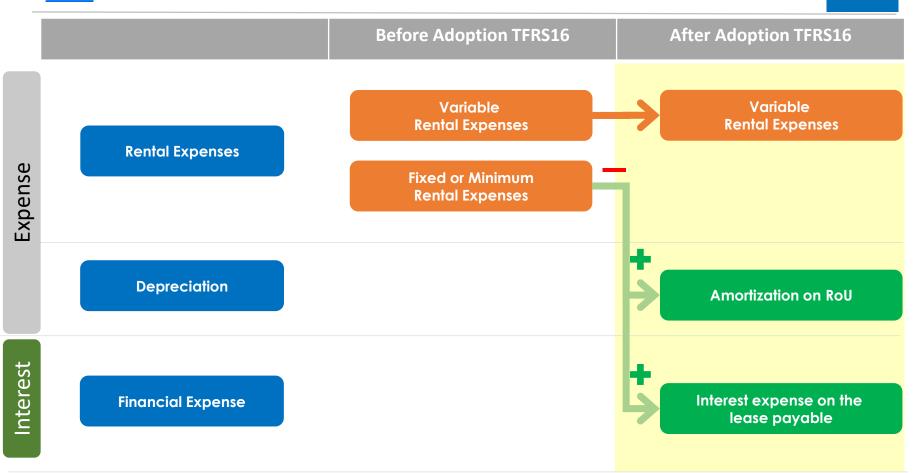
### TFRS 16 Adoption – Balance Sheet Impact as at Jan 1,2020





### TFRS 16 Adoption – Profit & Loss Statement impact in 2020





TFRS16 net Impact to 2020 P/L is less than THB 15.00 MB

## P & L Summary



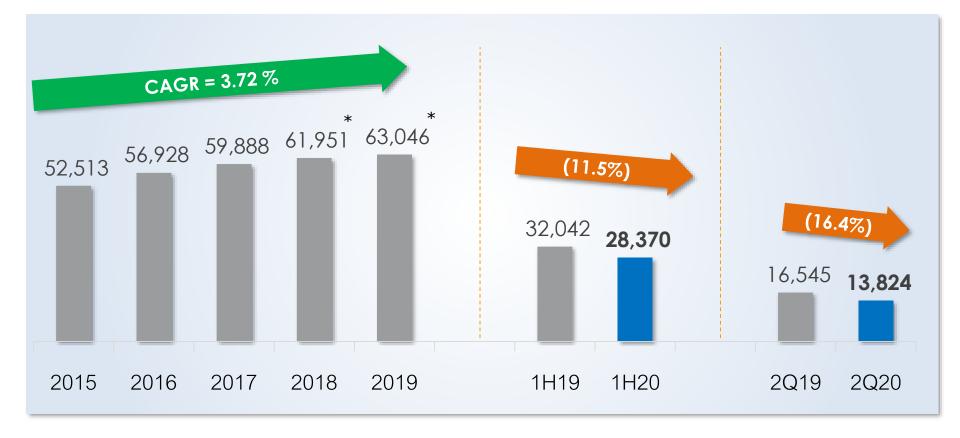
#### Unit : MB

	1H'2020	% of sales	1H'2019	% of sales	Var	% change
Revenue from contracts with customers	28,369.8	100.0%	32,042.2	100.0%	(3,672.4)	(11.5%)
Rental Income	594.7	2.1%	1,069.6	3.3%	(474.9)	(44.4%)
Other Income	756.1	2.7%	1,006.6	3.1%	(250.5)	(24.9%)
Total Revenue	29,720.6	1 <b>04.8%</b>	34,118.4	106.5%	(4,397.8)	<b>(12.9%)</b>
Cost of sales and service	21,343.0	75.2%	24,041.1	75.0%	(2,698.1)	(11.2%)
Gross profit	7,026.8	24.8%	8,001.1	25.0%	(974.3)	(12.2%)
Cost of Rental	269.3	0.9%	325.0	1.0%	(55.7)	(17.1%)
Total Expenses	5,168.9	18.2%	5,909.5	18.4%	(740.6)	(12.5%)
EBIT	2,939.4	10.4%	3,842.8	12.0%	(903.4)	(23.5%)
Finance Cost	241.1	0.8%	215.8	0.7%	25.3	11.7%
Тах	489.2	1.7%	680.6	2.1%	(191.5)	(28.1%)
Net Profit	2,209.2	7.8%	2,946.5	9.2%	(737.3)	(25.0%)
Depreciation	1,616.3	5.7%	1,441.3	4.5%	174.9	12.1%
EBITDA	4,555.7	16.1%	5,284.2	16.5%	(728.50)	(13.8%)



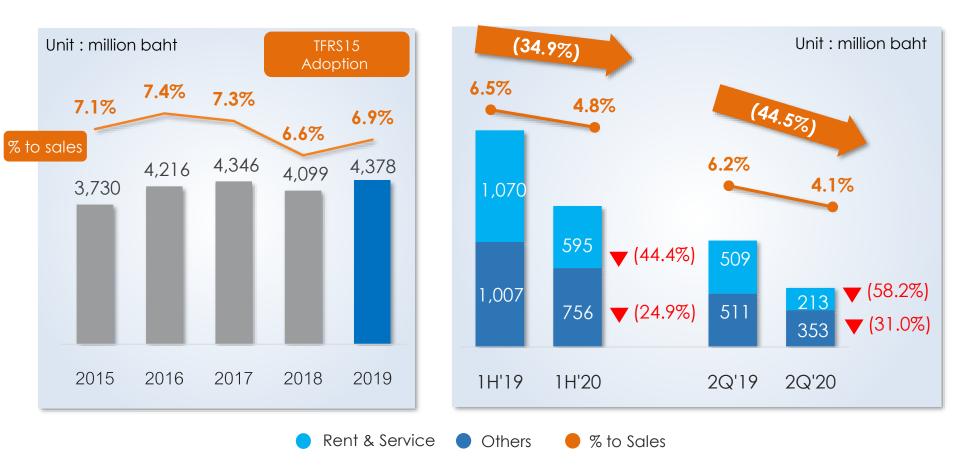


Unit : million baht



## • Other Income





- Rental and service income decreased from the closure of leasable space in HomePro and Market Village, during which the Company has lowered or suspended the rent for tenants, and the cancellation of HomePro Expo event in the first quarter of 2020
- Other income declined in relation to the declining of sales along with the lower-level of promotional activities with vendors both in stores and for HomePro Expo event.
- \* Home Service income was included in 2018-2019



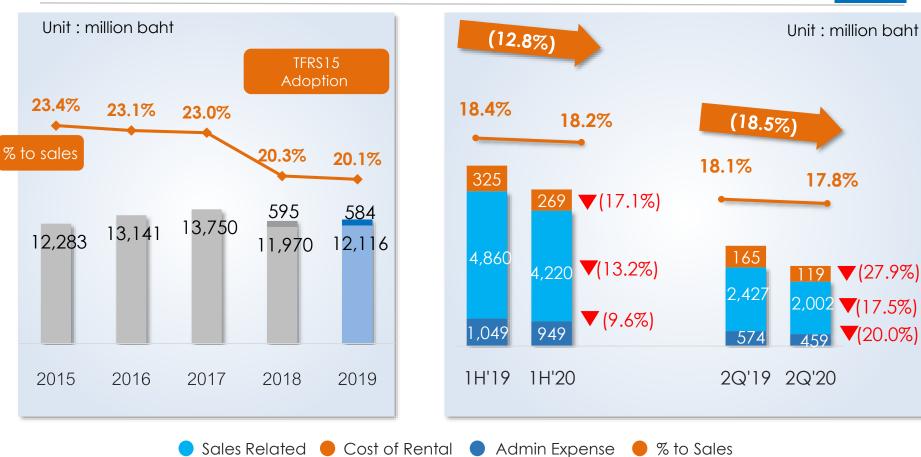
HomePro

17.8%

19

**V**(27.9%)

**√**59 **▼**(20.0%)



- The amount decreases in SG&A were mainly driven by the cancellation of HomePro Expo event, along with lower variable and fixed expenses. Variable expenses are adjusted downwards based on sales. In addition, fixed expense was reduced following to the number of stores-closing days. As a result, SG&A as a percentage of sales was reduced from 18.44% in 1H'19 to 18.22% in 1H'20
- Cost of Rental decreased due to lower utility costs, depreciation expense, maintenance cost, and outsourced labor cost of space rental business.
- \* Cost of Rental Business was included in 2018-2019





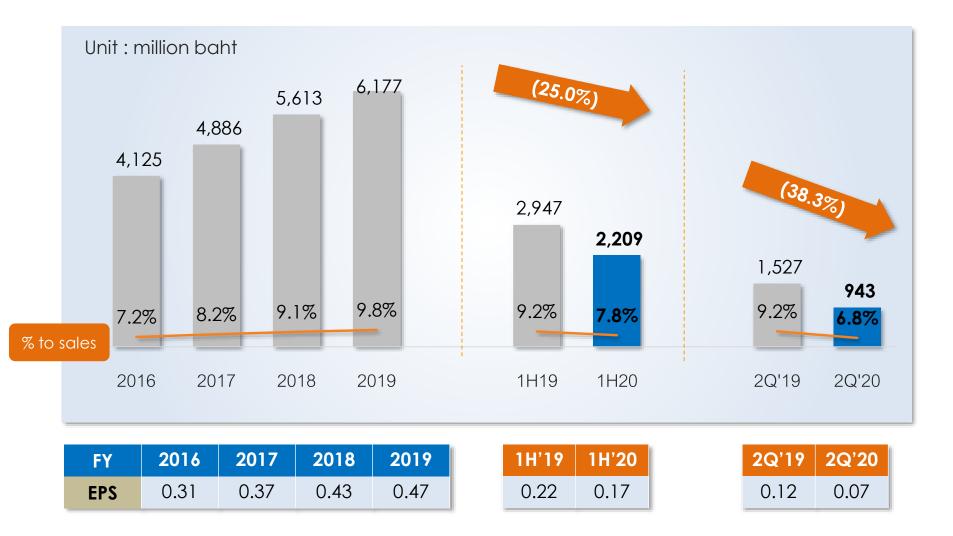
15



Gross profit margin as a percentage of sales has decreased from 24.97% in 1H'19 to 24.77% in 1H'20 due to an increase of sales mix from the products that have lower gross profit margin than the average such as home appliances and cooling items. Especially during the store closure in the second quarter.







**NPAT** declined by 25.0% and NPAT as a percentage of sales decreased from 9.2% in 1H'19 to 7.8% in 1H'20. Earnings per share **(EPS)** were Baht 0.17 in 1H'20, down 25.0% YoY.

## Balance Sheet at a glance



#### Unit : million baht

	30 June 2020	31 Dec 2019	Var	% change
Cash & Deposit	3,708.90	2,860.0	848.9	29.7%
Inventory	9,362.63	10,421.3	(1,058.6)	(10.2%)
Land Building & Equipment	38,656.4	35,710.6	2,945.8	8.2%
Others	2,710.1	3,057.1	(347.0)	(11.4%)
Total Assets	54,438.0	52,049.0	2,389.1	4.6%
Financial Debt*	19,428.6	13,388.2	6,040.4	45.1%
Account Payable	11,966.8	14,069.1	(2,102.3)	(14.9%)
Others	3,111.1	3,453.6	(342.4)	(9.9%)
Total Liabilities	34,506.5	30,910.9	3,595.7	11.6%
Paid-Up Capital	13,151.2	13,151.2	-	-
Share Premium	646.3	646.3	-	-
Retain Earnings	6,134.0	7,340.6	(1,206.6)	(16.4%)
Total Equities	19,931.5	21,138.1	(1,206.6)	(5.7%)





## Sentiment picked up for a second straight month



Consumer sentiment rose to 49.2 points in June from 48.2 points in May. Consumer sentiment picked up for the second consecutive month, boosted by businesses reopening and the government's relief and economic stimulus schemes. Despite improving sentiment, the index remains at historically low levels since October 1998 as consumers are still fretting over the economy and overall employment prospects, as well as lower domestic purchasing power, tourism and exports. Consumers are likely to slow their spending for the next three to six months until the outbreak situation improves and wider economic activity resumes.

HomePro

## 🕎 Margin expansion through Private Label













Over 5,000 items



Quality **and** worthiness



Continuous development









ΊΗ	-	-	-	-
2H	2	-	-	-

2

#### Our stores in 2020

2020 New stores

Total (stores)	86	9	14	6
----------------	----	---	----	---



