



Opportunity Day |3Q'20 Result

November 6, 2020

(i) Disclaimer



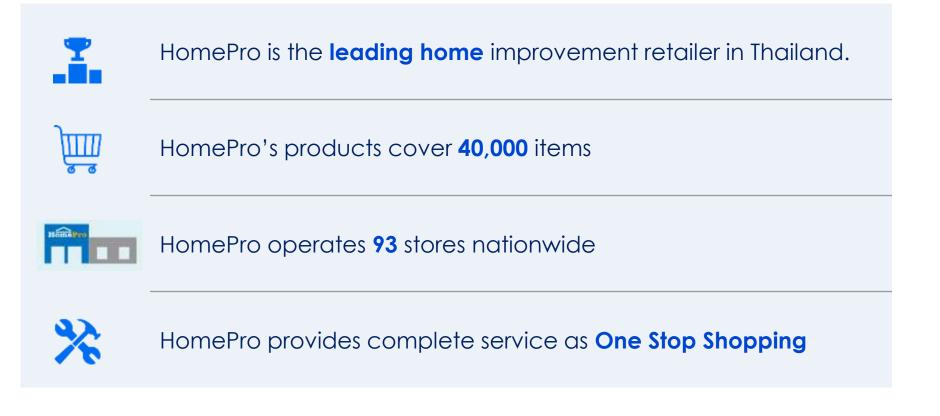
This Presentation (The "Presentation") has been prepared by Home Product Center Plc. The Presentation is private and confidential and is being made available for information purposes only. Accordingly, this Presentation may not be copied, reproduced or redistributed to any other person save with the prior written permission of the Company. By accepting this presentation, each recipient accepts and agrees with the Company that it will comply with, and that it will procure that any other person to whom it provides this Presentation complies with, the Terms set out herein and all applicable laws and regulations.

This Presentation is not a prospectus and is not intended to and does not constitute offer or solicitation of any offer in respect of securities. It does not constitute any recommendation or Investment advice, not intended to form the basis of an investment decision and should not be relied upon for such purpose. This Presentation has not been approved by any regulatory authority. Neither the Company or their respective advisers accepts any liability whatsoever arising in connection with the distribution of this Presentation to recipients hereof.

This Presentation is being supplied to you solely for your information and may not be reproduced, redistributed or passed on, directly or indirectly to any other person or published, in whole or in part, for any purpose. No part of this presentation may be reproduced or taken or transmitted. The distribution of this presentation in other jurisdictions may be restricted by law, and persons into whose possession this presentation comes should inform themselves about, and such restrictions. By accepting this presentation you agree to be bound by the foregoing restrictions.

















Home Product Center Plc. : Operating HomePro in Thailand



Market Village

Market Village Co., Ltd.

- Holds 99.99% of total shares
- Objective to manage rental space and provide utilities services to tenants.



Home Product Center (Malaysia) Sdn. Bhd.

- Holds 100% of total shares
- Objective to operate a retail business in Malaysia.



Objective to operate retail business under trade name "Mega Home".



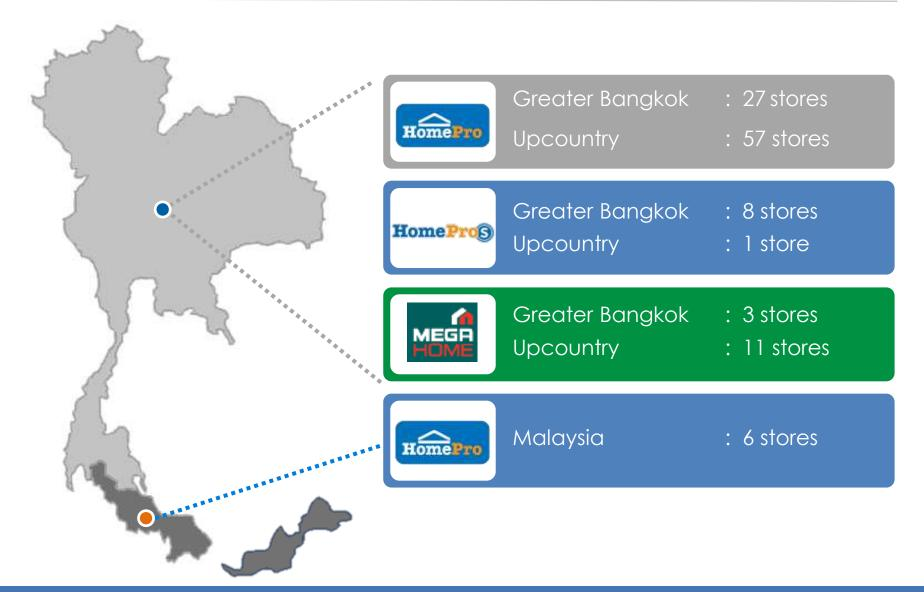
DC Service Center Co., Ltd.

Distribution Center

- Holds 99.99% of total shares
- Objective to operate the warehousing and distribution.

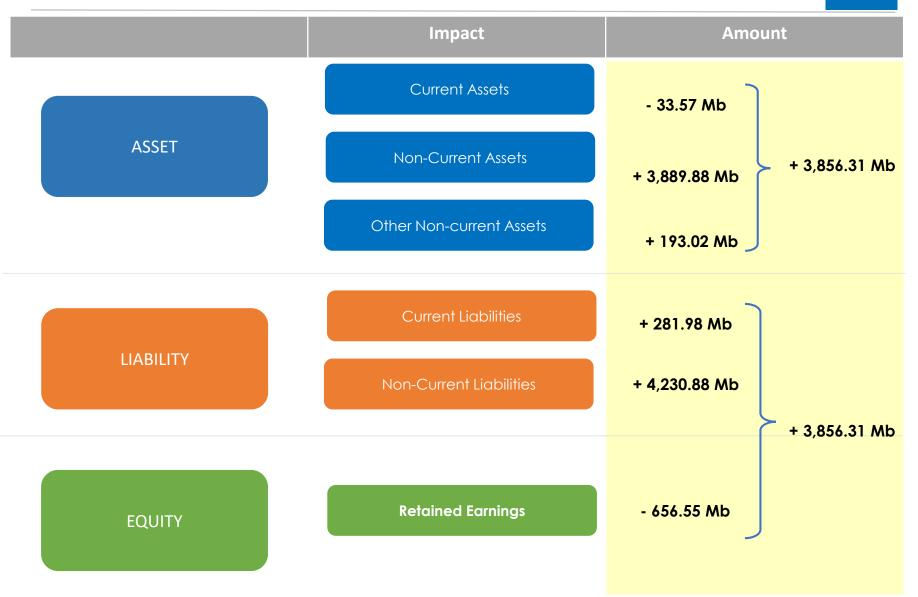






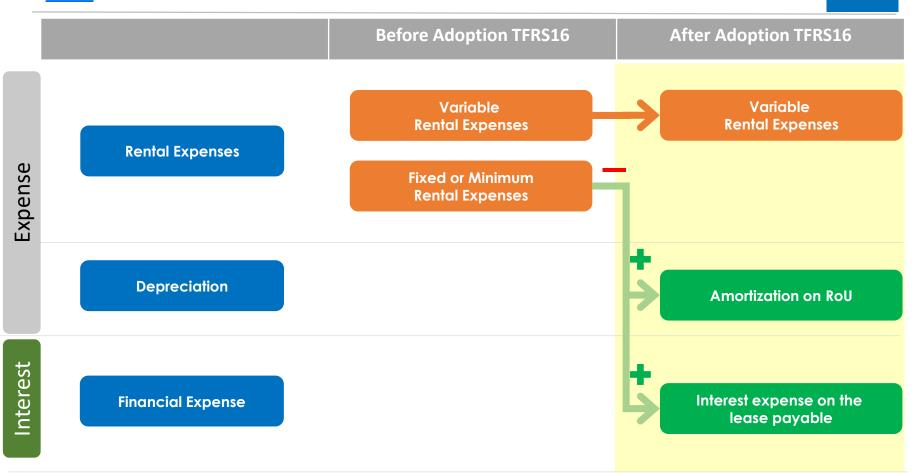
TFRS 16 Adoption – Balance Sheet Impact as at Jan 1,2020





TFRS 16 Adoption – Profit & Loss Statement impact in 2020





TFRS16 net Impact to 2020 P/L is less than THB 15.00 MB

P & L Summary



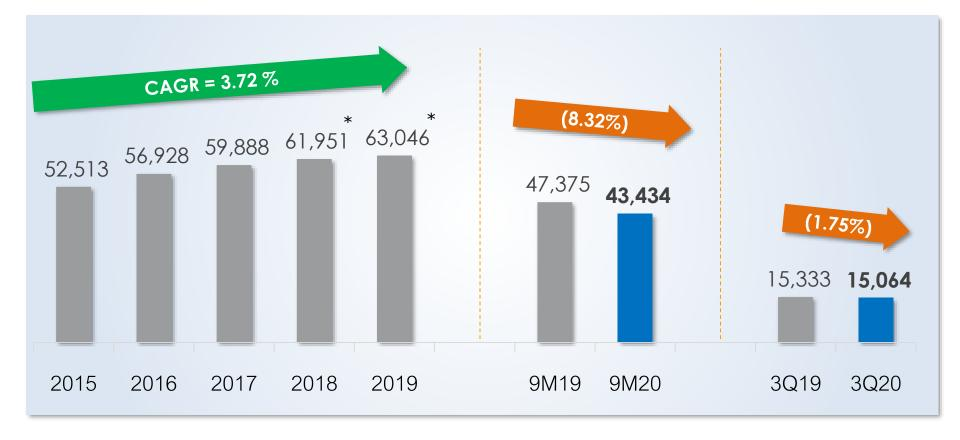
Unit : MB

	9M'2020	% of sales	9M'2019	% of sales	Var	% change
Revenue from contracts with customers	43,434.1	100.0%	47,375.3	100.0%	(3,941.3)	(8.3%)
Rental Income	1,081.9	2.5%	1,622.6	3.4%	(540.6)	(33.3%)
Other Income	1,224.1	2.8%	1,496.0	3.2%	(271.9)	(18.2%)
Total Revenue	45,740.1	105.3%	50,493.9	106.6%	(4,753.8)	(9.4%)
Cost of sales and service	32,522.1	74.9%	35,411.11	74.7%	(2,889.0)	(8.2%)
Gross profit	10,911.9	25.1%	11,964.2	25.3%	(1,052.3)	(8.8%)
Cost of Rental	405.1	0.9%	485.2	1.0%	(80.1)	(16.5%)
Total Expenses	8,061.8	18.6%	8,824.8	18.6%	(763.0)	(8.6%)
EBIT	4,751.1	10.4%	5,772.7	12.2%	(1,021.7)	(17.7%)
Finance Cost	351.1	0.8%	315.5	0.7%	35.6	11.3%
Тах	790.3	1.8%	1,028.5	2.2%	(238.2)	(23.2%)
Net Profit	3,609.7	8.3%	4,428.7	9.3%	(819.0)	(18.5%)
Depreciation	2,393.1	5.5%	2,192.5	4.6%	200.6	9.1%
EBITDA	7,144.1	16.4%	7,965.2	16.8%	(821.1)	(10.3%)





Unit : million baht

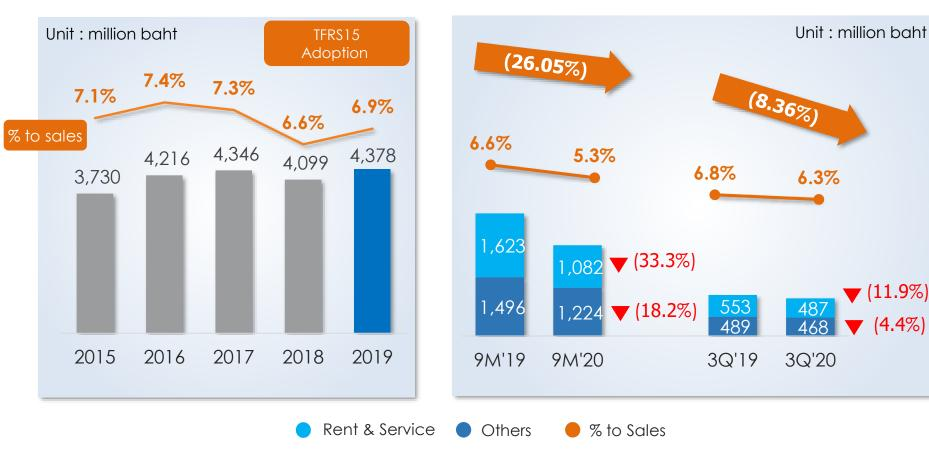


Other Income



/ (11.9%)

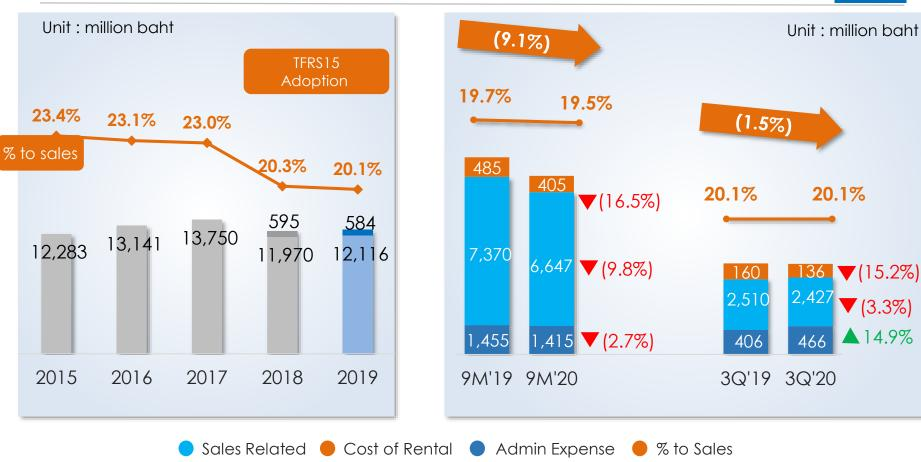
(4.4%)



- Rental and service income decreased from the closure of leasable space in HomePro and Market Village, during which the Company has lowered or suspended the rent for tenants, and the cancellation of HomePro Expo event in the first guarter of 2020
- Other income declined in relation to the lower-level of promotional activities with vendors both in stores and for HomePro Expo event as well as lower interest income
- * Home Service income was included in 2018-2019



Home Pro



- The amount decreases in SG&A from the cancellation of HomePro Expo event, along with lower variable and fixed expenses. Variable expenses are adjusted downwards based on sales. In addition, fixed expense was reduced following to the number of stores-closing days. As a result, SG&A as a percentage of sales was reduced from 18.63% in 9M'19 to 18.56% in 9M'20
- Cost of Rental decreased due to lower utility costs, depreciation expense, maintenance cost, and outsourced labor cost of space rental business.
- * Cost of Rental Business was included in 2018-2019



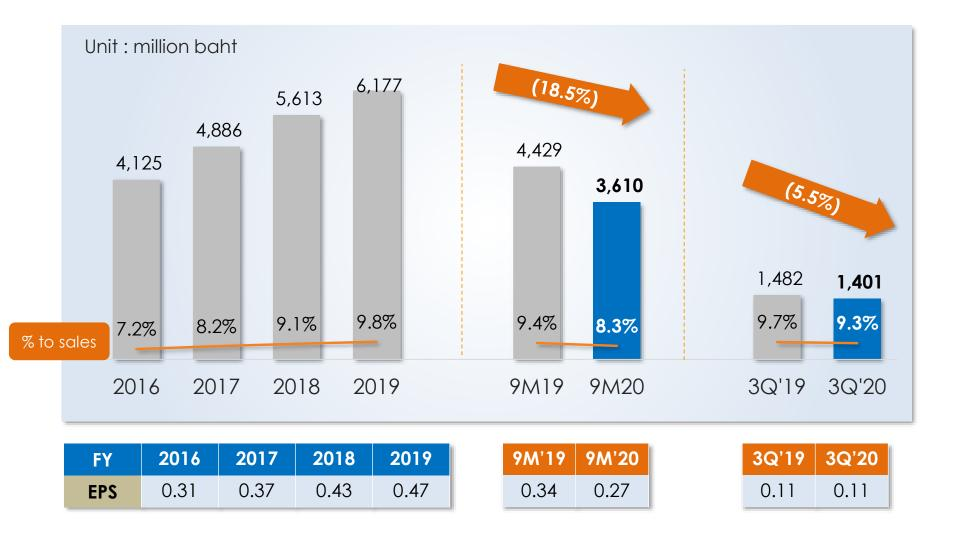




Gross profit margin as a percentage of sales has decreased from 25.25% in 9M'19 to 25.12% in 9M'20 due to an increase of sales mix from home appliances that have lower gross profit margin than the average of Homepro business.







NPAT in 9M'20 declined by 18.5% and NPAT as a percentage of sales decreased from 9.4 % in 9M'19 to 8.3% in 9M'20. Earnings per share **(EPS)** were Baht 0.27 in 9M'20, down 18.5% YoY mainly as a results of store closure in Q2.

Balance Sheet at a glance



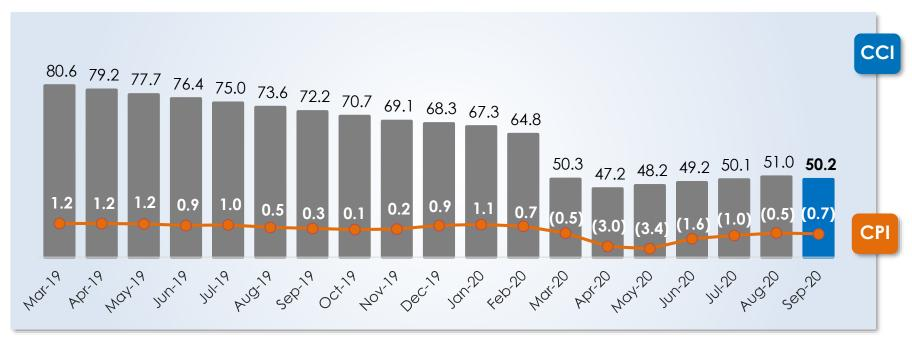
Unit : million baht

	30 Sep 2020	31 Dec 2019	Var	% change
Cash & Deposit	3,205.9	2,860.0	345.9	12.1%
Inventory	9,877.2	10,421.3	(544.1)	(5.2%)
Land Building & Equipment	38,987.3	35,710.6	3,276.7	9.2%
Others	2,664.3	3,057.1	(392.8)	(12.8%)
Total Assets	54,734.6	52,049.0	2,685.6	5.2%
Financial Debt*	18,409.1	13,388.2	5,020.9	37.5%
Account Payable	13,376.1	14,069.1	(693.0)	(4.9%)
Others	2,932.4	3,453.6	(521.2)	(15.1%)
Total Liabilities	34,717.6	30,910.9	3,806.7	12.3%
Paid-Up Capital	13,151.2	13,151.2	-	-
Share Premium	646.3	646.3	-	-
Retain Earnings	6,219.5	7,340.6	(1,121.1)	(15.3%)
Total Equities	20,017.0	21,138.1	(1,121.1)	(5.3%)











Consumer sentiment fell for the first time in five months, dropping to 50.2 points in September from 51.0 points in August. Overall consumers are increasingly worried about political stability. Consumers also concerned over the slow recovery of the economy and job-loss prospects as a result of the pandemic. The prolonged outbreak also results in a negative impact on domestic purchasing power, tourism, exports, and general businesses. Consumer spending will remain low up to at least the fourth quarter until the outbreak situation improves and wider economic activity resumes.

🕎 Margin expansion through Private Label

















Quality **and** worthiness



Continuous development





Home

HomePros MEGA



				HUME	Malaysia
202	20 New stores	2			
10	Rangsit khlong 4	30 Oct	-	-	-
4Q	Suksawat	Nov	-	-	-

Home

Our stores in 2020

Total (stores)	86	9	14	6
----------------	----	---	----	---





HomePro Expo #32

13 - 22 November 2020

The event much anticipated by all home lovers, offering wide range of brands from more than 300 manufactures and distributors, home service and innovation, with special deals.





Government Stimulus – Shop and Payback (Shop Dee Mee Kuen)



- Tax deductions of up to 30,000 Baht for purchasing products and services
- Vatable Goods & Service: Except for alcoholic beverages, tobacco products, government lotteries, fuel, accommodation services and flight tickets
- Period: 23 October 31 December, 2020

Shopping for the Nation					
Year	2015	2016	2017	2018-2019	
Period	25 - 31 Dec	11 Nov - 3 Dec	11 Nov - 3 Dec	15 Dec - 16 Jan (For OTOP,Book,tire)	
Amount	15,000 Baht				





*Find more information at Online promotion.



